

Box Builds and Sub-Assemblies

www.finetest.com















Functional ATE & Power Supply Testers

Military and Aerospace Test Systems Functional ATE Systems Power Supply Test Systems Hi-Pot Test Systems ESS / Burn-In / Vibration Monitoring Systems Manual Test Systems Test Fixtures and ITAs Box Builds and Sub-Assemblies Switching and I/O Cards Custom Cabinets and Accessories

FineTest 1 Industry Drive, Palm Coast, FL 32137 Tel: (386) 569-6189 Fax: (386) 446-0463 email: sales@finetest.com

CopyRight (c) 2016 FineTest Inc. All Rights Reserved

Functional ATE & Power Supply Test Systems



www.finetest.com



FineTest 1 Industry Drive, Palm Coast, FL 32137 Tel: (386) 446-0463 Fax: (386) 446-0465 email: sales@finetest.com

Box Builds and Sub-Assemblies

Depending on the application, at least one or more semi-custom sub-assemblies will be needed for testing.


FineTest provides both design and assembly of semi-custom units.

The following pages showcase some examples of the many Box Builds and Sub-Assemblies we have built and used in our Power Supply Testers and Functional ATEs.



CopyRight (c) 2016 FineTest Inc. All Rights Reserved Click UR

Dual DC Interface Unit with High Power AC Injection



Front View of DC Interface Unit with Cover removed

Application: Military Power Supply Test


Features:



Box Builds and Sub-Assemblies

Dual DC Interface in one Unit Dual High Power Programmable Frequency AC Injection to test UUT AC Rejection Dedicated Virginia Panel Interface High Frequency Current Transformers High Current DC On/Off and Safety Interlock

CopyRight (c) 2016 FineTest Inc. All Rights Reserved



Top View showing High Current Transformers and High Power Relays



Rear View with Cover installed showing Virginia Panel iCon Connectors




All sides drop down for easy access



CopyRight (c) 2016 FineTest Inc. All Rights Reserved

AC and DC Interface Unit for Functional ATE



Top Angle view of DC Interface Unit with Cover Removed

Application:	Functional ATE AC and DC Interface Unit High volume production test
Features:	Remote Programmable On/Off for AC and DC Supplies In series with System Safety Interlock



64 Minimum Resistive Loads for Functional ATE





Close-Up of 1 Board with 16 Loads and the Load On/Off Relays

Application: Minimum Resistor Load Unit for Functional ATE

Features: 64 5kOhm Min Loads with Remote On/Off



with cover removed

showing

4 boards of

16 Loads each

CopyRight (c) 2016 FineTest Inc. All Rights Reserved

AC Resistor Load for Functional ATE



Top Angle view of AC Resistor Load with Cover Removed


Application:	Functional ATE AC Resistive Load
	High volume production test
Features:	Remote Programmable Load On/Off
	Fans only turn on when a Load is On



Box Builds and Sub-Assemblies

CopyRight (c) 2016 FineTest Inc. All Rights Reserved

Power Distribution Unit with Remote Control AC On/Off





Front Angle View with cover removed showing Circuit Breaker, Contactor, AC On/Off boards and Remote Digital IO Control Units

Rear View showing AC Input and Output Connectors

 Application:
 Power Distribution for Functional ATE

 Features:
 Remote Control On/Off of AC Outputs



CopyRight (c) 2016 FineTest Inc. All Rights Reserved

32x4 5A Power Matrix Unit for Functional ATE





Top Angle view of Power Matrix Unit

Application: Functional ATE High volume production test

Features: Remote Programmable 32x4 Matrix 5A@30Vdc/240Vac




Side view of Power Matrix Unit



CopyRight (c) 2016 FineTest Inc. All Rights Reserved

Fixed DC Power Supplies for Functional ATE







Top View

Rear View

Application:Fixed DC Power Unit for Functional ATEFeatures:Two 5V, Two 24V DC Power Supplies



Front View

Box Builds and Sub-Assemblies

CopyRight (c) 2016 FineTest Inc. All Rights Reserved

48x9 Low EMF Precision Matrix for Functional ATE



Cover removed showing 3 16x9 Cards

Application: Precision 48X9 low EMF Matrix

Features: Less than 1uV emf relays used 1U Rack-Mount Height USB and Ethernet Interface Software Drivers for: NI LabView & LabWindows/CVI, Microsoft C#, Keysight (Agilent) VEE




Front view with cover

FineTest

96x9 Low EMF Precision Matrix (Dual 48x9 in Parallel)




Front View of two 48x9 configured as a 96x9 Low EMF Precision MAtrix



Close-Up of one 16x9 Low EMF Precision Matrix Card



Load Interface Unit with On/Off and Polarity Reversal





Top View with Cover Removed showing High Voltage/ High Current Power Relays

Application: PowerSupply Testing

Features: Multiple Electronic Load Interface with: Load On/Off Control Load Polarity Reverse Control





Front View Cover Removed



Rear View Cover Removed

CopyRight (c) 2016 FineTest Inc. All Rights Reserved

Resistive Load Unit for Power Supply Testing





Top View showing Resistors and High Power Relays

CopyRight (c) 2016 FineTest Inc. All Rights Reserved

Front Angle View with cover removed showing Resistors, PCBs, Relays etc.

Application: Power Supply Test

Features:

Resistive Loads On/Off

Resistive Ladder to set exact value



DC Interface Unit with High Power AC Injection





Front View of DC Interface Unit with Cover removed

Application: Military Power Supply Test

Features: DC Interface on Slide-Out Shelf High Power Programmable Frequency AC Injection to test UUT AC Rejection Computer Monitor mounted on front High Frequency Current Transformers High Current DC On/Off and Safety Interlock



Top View with Cover removed



Load Shorting Interface Unit for Power Supply Testing



Front view inside the Load Shorting Interface Unit

Application:	Military AC/DC and DC/DC Power Supplies
	High Volume Production Test
Features:	Connects 9 Electronic Loads in the Tester to the
	Bus Bars with High Current Relays
	so the loads can be Shorted individually or in
	parrallel through the DC current Shunt



Box Builds and Sub-Assemblies

Dual UUT Interface Unit for Power Supply ESS



Top View with Cover Removed

Application: Power Supply ESS

Features: 2 UUTs per Interface Unit Resistive Loads and Shunts Individual Input On/Off Control Individual Load On/Off Control Light Indicators, Circuit Breakers Pop-Out Fuses, V/I Meters





Front View of Dual UUT Interface Unit



Rear View of Dual UUT Interface Unit

CopyRight (c) 2016 FineTest Inc. All Rights Reserved

Dual Output UUT Interface Unit for Power Supply ESS Testing



Front View with cover removed



Top View with cover removed



Rear View of UUT Interface Unit

CopyRight (c) 2016 FineTest Inc. All Rights Reserved

Application: Dual Output Power Suppy

ESS Testing

Features:

Resistivie Loads **HV Differential Probe** AC Input On/Off Control Lamps, Circuit Breaker, Voltage and Current Meters



3 Phase AC Interface Unit for Power Supply Testing



AC Interface Unit with Cover Removed

Application: Power Supply Testing

Features: 3 Contactors with On/Off Control for Phase Drop Testing, Inrush, Power On Time, Hold-Up Time etc. 3 Current Meters for Inrush Current 3 Step Down Transformers for Voltage Monitor Signal to Scope for Timing Tests



Box Builds and Sub-Assemblies



Top view with cover removed



Rear view of AC Interface Unit

CopyRight (c) 2016 FineTest Inc. All Rights Reserved

Fixed and Auxillary DC Unit for Functional ATE





Rear View

Front View with cover removed

Application: Functional ATE

Features:

Fixed DC Outputs, Selectable Auxillary DC Input LED Indicators and Fuses



CopyRight (c) 2016 FineTest Inc. All Rights Reserved

Multiple Resistive Load Unit for Power Supply Testing



Top View with Cover Removed

Application: Power Supply Testing

Features: Multiple Resistive Loads in 1 Unit Individual Load On/Off Control Fans turn on only when a Load is on



Front View of Resistor Load



Rear View of Resistor Load



Box Builds and Sub-Assemblies

CopyRight (c) 2016 FineTest Inc. All Rights Reserved

DC Interface Unit for Power Supply Testing





Top View with Cover Removed

Application: Power Supply Testing
Features: Multiple DC Sources Voltage & Sense
On/Off Control and Safety Interlock

Front View with Cover Removed



Rear View

FineTest

Box Builds and Sub-Assemblies

CopyRight (c) 2016 FineTest Inc. All Rights Reserved

Multiple Resistive Load Unit for Power Supply Testing

Top View with Cover Removed

Application: Power Supply Testing

Features: Multiple Resistive Loads in 1 Unit Individual Load On/Off Control Fans turn on only when a Load is on



Front View of Resistor Load



Rear View of Resistor Load



Box Builds and Sub-Assemblies

CopyRight (c) 2016 FineTest Inc. All Rights Reserved

3 Phase Power Distribution Unit for Power Supply Testing





Top View with Cover Removed



Front View showing Circuit Breakers

CopyRight (c) 2016 FineTest Inc. All Rights Reserved

Rear View with cover removed showing Input and Output AC Connectors

Application: Power Distribution for **Power Supply Tester**

Features:

3 Phase, 60A, 208Vac L-L Input Circuit Breakers, Contactor, Remote On/Off. Multiple AC Outputs



Multiple Resistive Load Unit for Power Supply Testing



Top View with Cover Removed

Application: Power Supply Testing

Features: Multiple Resistive Loads in 1 Unit Individual Load On/Off Control Fans turn on only when a Load is on



Front View of Resistor Load







Box Builds and Sub-Assemblies

CopyRight (c) 2016 FineTest Inc. All Rights Reserved

ESS Interface Unit for Power Supply ESS Testing





Top View with cover removed



Front View of ESS Interface Unit in use

Front View with cover removed

Application: ESS Monitoring System

Features:

Dual 3Phase 400Hz AC Inputs, Dual AC Input Monitor Relays, Dual AC Input On/Off Control, Lamps, Circuit Breakers, AC Voltage and Current Meters, System Input On/Off & Interlock, Dual Temperature Sensors



CopyRight (c) 2016 FineTest Inc. All Rights Reserved

DC On/Off and Reversing Unit for Functional ATE



Front with cover opened

Cover Removed showing Relay Boards

Application: Functional ATE

Features:

Box Builds and Sub-Assemblies

DC On/Off Control DC Reverse Voltage Control Safety Interlock



Close-Up of one Relay Board showing DB9 Connectors and Test Points



CopyRight (c) 2016 FineTest Inc. All Rights Reserved

AC Interface & Blocking Diodes Inverter & Battery Charger Test





Rear View Showing Diodes on the Heat Sink

Front View with Cover Removed

Application: Inverter Test and Battery Charger Test

Features:

Power Diodes block DC Output from DC Input

AC On/Off, Interlock,



www.finetest.com

CopyRight (c) 2016 FineTest Inc. All Rights Reserved

Scope Interface Unit for Functional ATE




Front View of Scope Interface Unit showing scope connection BNCs and Fuses



Rear View showing Inputs and Control Lines

Application: ATE Scope Measurements Filters to Clean Signals for Timining Tests

Features: 1U Rack-Mount Height 1 Channel for Differential Probe 3 Channels with Programmable Low Pass Filters and Fuses




Scope Interface Unit in an ATE



Box Builds and Sub-Assemblies

CopyRight (c) 2016 FineTest Inc. All Rights Reserved

AC / DC Interface Unit for Power Supply Tester







Rear View

Top View Features:

Application: AC/DC Interface Unit for Power Supply Tester Safety Interlock, AC and DC On/Off AC Current and Voltage Measurements



Front View

CopyRight (c) 2016 FineTest Inc. All Rights Reserved

UUT Control Interface Unit for Power Supply Testing



Front view of Control Interface Unit



Side view inside Control Interface Unit

Application:	DC-DC Power Supplies High volume production test
Features:	Switches DC Input Power and RS485 Communication Lines between UUT Input Connector J1 and J2
FineTest www.finetest.com	DC Input Current Shunt for efficiency Testing


Box Builds and Sub-Assemblies

CopyRight (c) 2016 FineTest Inc. All Rights Reserved


C Message Weighted Filter Unit for Telecom dBRnC Test



Front view of C Message Weighted Filter Unit



Rear view inside C Message Weighted Filter Unit




Close-Up of C Message Filter






Box Builds and Sub-Assemblies

High Power Load Interface Unit for Power Supply Testing



Side view inside Load Interface Unit



Front view of Load Interface Unit installed in an ATE

Application:	Telecom 50V, 200A, 10kW AC/DC Power Supplies
	High Volume Production Test
Features:	High Current Bus Bars to parrallel all ATE loads together
	Bus Bar connected to both Supercon and Anderson connectors
	High Current Shorting Relay
FineTest	DC Current Shunt and Hall Effect Current Transformer
www.finetest.com	DC Voltage and Current Meters

Manual DC Resistive Load 500V, 20A, 10kW



Front view of Resistive Load in Rack



Angle view of Resistive Load in Rack



Close-Up of Load Value Switches DC Voltage and Current meters and Load Input Connectors

Application: Eng

Engineering Test Bench


Features:

500V, 20A 10kW DC Load Resistor Ladder 60 to 3k Ohms Supercon Input Connectors Stand-Alone Cabinet



CopyRight (c) 2016 FineTest Inc. All Rights Reserved


ATE DC Resistive Loads 50V, 200A, 10kW



Front view of ATE Resistive Load Unit #1

Application:	Telecom 10kW AC/DC Power Supplies
	High volume production test
Features:	50V, 200A, 10kW DC Resistive Load
	4 Load Units of 2.5kW each
	Uses high power 1000W Coil Resistors
	Fans operate only when a load is on to reduce audible noise
	Remote control of Load On/Off
FineTest	Programmable Resistive Ladder
www.finetest.com	

Box Builds and Sub-Assemblies



Top view of Resistive Load Unit



Rear view of Resistive Load Unit



Front view of Resistive Load Unit



Close-Up of Control Relays




Side view of Resistive Load Unit



Box Builds and Sub-Assemblies

CopyRight (c) 2016 FineTest Inc. All Rights Reserved

Manual Resistive Loads for Military Capacitor Testing





Front view of Load Control Unit #1



Front view of Load Unit #2

Front view of Load Unit #3

 Application:
 Capacitor Test Engineering Bench & ATE Resistive Loads

 Features:
 3 Units Total: 1 Control Unit, 2 Additional Parrallel Units

 Manual Rhesostat Resistive Knob for Fine tuning
 Switches for manual Resistive Ladder Control

 Pop-Out Fuse for every Load
 Pop-Out Fuse for every Load

 Manual control or Remote Controlled Load On/Off for ATE

CopyRight (c) 2016 FineTest Inc. All Rights Reserved

www.finetest.com



Unit #2 with top open



Rear view inside Unit #2



Front view Unit #2



Close-Up Unit #2 Fuses



Unit #3 with top open



Rear view inside Unit #3



Front view Unit #3



Close-Up Unit #3 Fuses FineTest www.finetest.com

CopyRight (c) 2016 FineTest Inc. All Rights Reserved

Manual Resistive Loads for Military Capacitor Testing Continued...



Front view of Load Control Unit #1



Close-Up Rhesostat and Fuses



Close-Up Control Switches



Angle Front View Unit #1



Box Builds and Sub-Assemblies



Close-Up Rear View inside Unit #1






Rear view of 3 Load Units on a Cart

Front view of 3 Load Units on a Cart



CopyRight (c) 2016 FineTest Inc. All Rights Reserved

DC Mux Unit for Functional ATE



Rear Angle view of DC Mux Unit with front and cover removed



Front view of DC Mux Unit with cover removed



Box Builds and Sub-Assemblies

Application: Functional ATE


Features:

Muxes and Reverses multiple DC Voltages

CopyRight (c) 2016 FineTest Inc. All Rights Reserved

Communications Board Mux for Inverter Functional ATE





Top View Slave Mux Unit

Top View Master Mux Unit



Close-Up Communications Switching Board

Application: Inverter Testing Features: Muxes different

Muxes different Rev Level Communication Boards to the UUT for testing with all product configurations









FineTest Production Floor

FineTest Building at 1 Industry Drive



www.finetest.com



FineTest 1 Industry Drive, Palm Coast, FL 32137 Tel: (386) 446-0463 Fax: (386) 446-0465 email: sales@finetest.com

CopyRight (c) 2016 FineTest Inc. All Rights Reserved